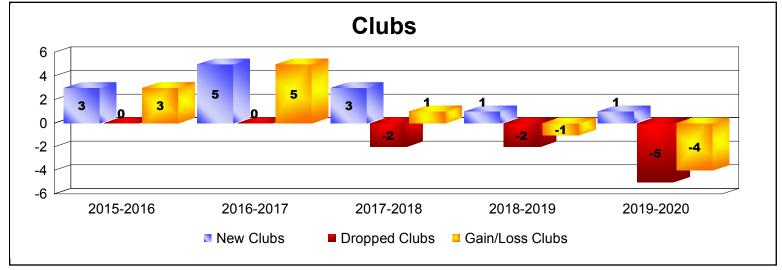
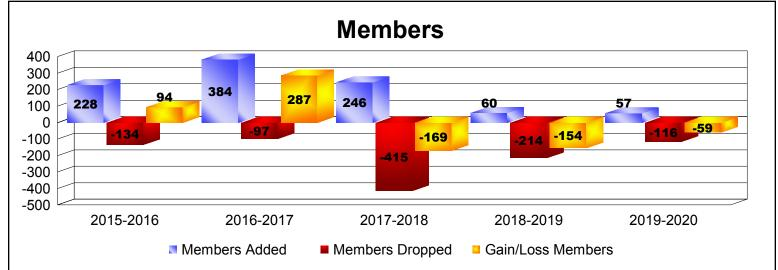
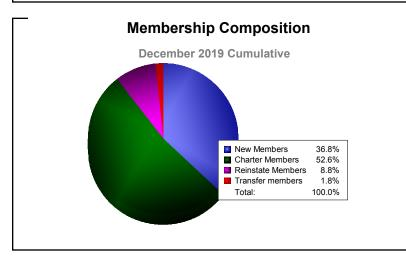
District R 3

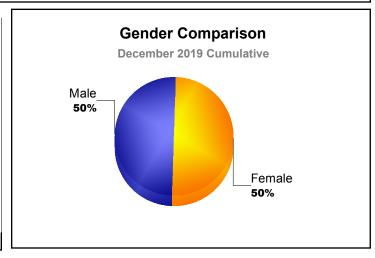
As of December 2019 Cumulative

Year	New Clubs	Dropped Clubs	Gain/ Loss Clubs	New Members	Charter Members	Reinstate Members	Transfer Members	Total Member Added	Total Members Dropped	Gain/ Loss Members
2015-2016	3	0	3	129	79	6	14	228	-134	94
2016-2017	5	0	5	228	149	7	0	384	-97	287
2017-2018	3	-2	1	127	67	51	1	246	-415	-169
2018-2019	1	-2	-1	33	24	3	0	60	-214	-154
2019-2020	1	-5	-4	21	30	5	1	57	-116	-59
Average	3	-2	1	108	70	14	3	195	-195	0









MBR0065 Page 1 of 1 1/6/2020 4:35:56AM